

46CXA360.4

4x90 Watt Class A/B Full Range Amplifier; RoHS Compliant

Specifications

Electrical Parameters			
Power (@14.4V, <1%THD+N)	4Ω Stereo	65W x 4	
Power (@14.4V, <1%THD+N)	2Ω Stereo	90W x 4	
Power (@14.4V, <1%THD+N)	4Ω Bridged	180W x 2	
Lowest Rated Impedance (Amp 1 & 2)	2Ω Stereo / 4Ω Bridged		
Signal to Noise Ratio (CEA)	1W	>-75dB	
Signal to Noise Ratio	Rated Power	>-95dB	
Channel Seperation (Rated Power)	1000Hz	>55dB	
CMRR (Amp 1 & 2)	1000Hz	-40dB	
Input Impedance		>100kΩ	
Frequency Response		10Hz - 20kHz	
Variable HiPass Filter (Amp 1 & 2)	12dB / Octave BW	50Hz - 200Hz	
Variable LoPass Filter (Amp 1 & 2)	12dB / Octave BW	50Hz - 200Hz	
KickEQ™ Variable Bass Boost	40Hz	40Hz 0dB - 6dB	
Standby Current (Remote Off)		<2mA	
Idle Current (Remote On)	<3A		
Current Draw (Rated Power)		<40A	
Remote Gain Attenuation (Amp 2)	*LoPass only	-26dB - 0dB	
Low Level Input Sensitivity		125mV - 5V	
High Level Input Sensitivity		1V - 40V	
Under Voltage Protection		8V (warning at 10.5V)	
Over Voltage Protection		16V	

What's in the box?

46CXA360.4

CX Amplifiers Owner's Manual

KICKER® Power Chart

Hardware Pack - 3mm hex key, mounting hardware, and vertical mounting brackets

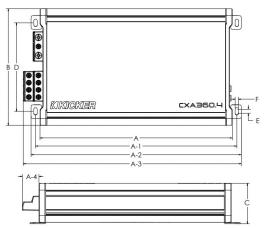
The factor of th			
Physical Materials			
Heat Sink	UV Treated Anodized Extruded Aluminum		
End Plate	Powder Coated Stamped Steel		
End Plate Trim	Painted Injection Molded ABS Plastic		
Bottom Plate	Powder Coated Stamped Steel		
Vertical Mounting Brackets	Powder Coated Stamped Steel		



Features

- Variable Active Crossover for ideal speaker matching
- Compatible with Start/Stop technology
- Vertical Mounting Hardware included for another unique look
- KickEQ™ Bass Boost for additional low frequencies
- FIT+™ Differential Inputs near universal compatibility with source units
- Remote Output Level Control (Amp 2 LP only) with CXARC (sold separately)

Unit Dimensions



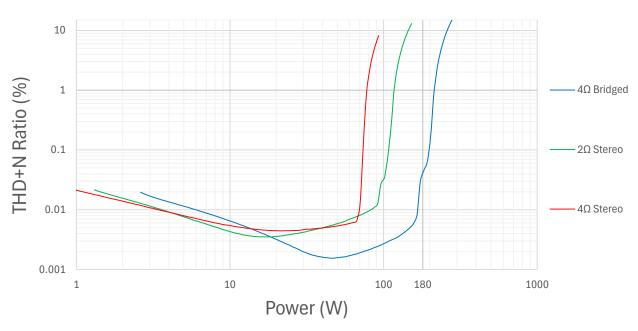
* The use of vertical mounting brackets adds 2.1mm to total length and 4.5mm to total width

A - Chassis Length	11-1/32"	280.0mm
A-1 - Mounting Holes Location - Length	11-17/32"	293.0mm
A-2 - Mount to Mount Total Length	12-1/16"	306.0mm
A-3 - Overall Length	12-1/2"	317.3mm
A-4 - Speaker Terminal Length	31/32"	24.3mm
B - Overall Width	6-11/16"	170.0mm
C - Overall Height	2-5/16"	59.0mm
D - Mounting Holes Location - Width	5-3/32"	129.0mm
E - Mounting Holes Diameter	3/16"	4.9mm
F - Mounting Holes Width	1/4"	6.0mm

Technical Graph Data

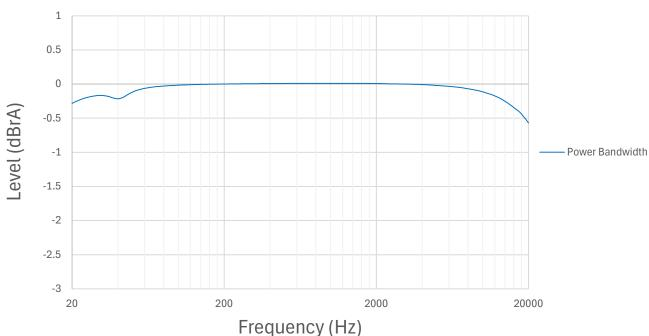
AMP1 and AMP2 - THD+N vs. Power (W) @14.4VDC

THD+N Ratio (%) vs. Power (W)



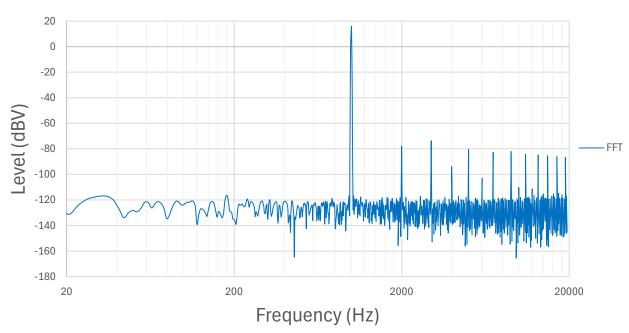
AMP1 and AMP2 - Power Bandwidth (4 Ω) @14.4VDC

Power Bandwidth, re: Rated Power (65W @ 4Ω)



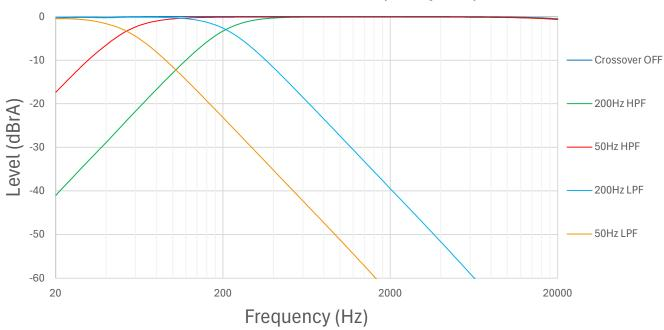
AMP1 and AMP2 - FFT

FFT (1kHz Signal)



AMP1 and AMP2 Crossover Frequency Response

AMP1 and AMP2 Crossover Frequency Response



KickEQ™



